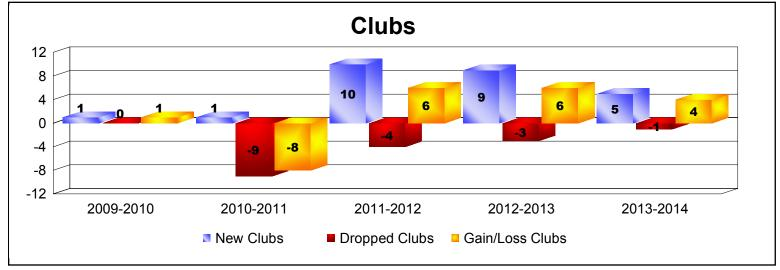
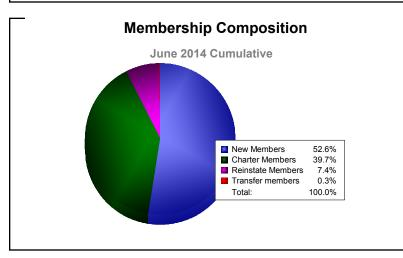
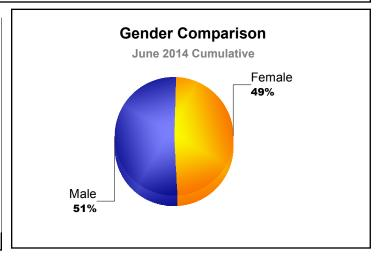
District 301 B1 As of June 2014 Cumulative

| Year | New Clubs | Dropped Clubs | Gain/ Loss Clubs | New Members | Charter Members | Reinstate Members | Transfer Members | Total Member Added | Total Members Dropped | Gain/ Loss Members |
|-----------|--------------|------------------|------------------------|----------------|--------------------|----------------------|---------------------|--------------------------|-----------------------------|--------------------------|
| 2009-2010 | 1 | 0 | 1 | 133 | 35 | 6 | 0 | 174 | -176 | -2 |
| 2010-2011 | 1 | -9 | -8 | 137 | 21 | 54 | 10 | 222 | -365 | -143 |
| 2011-2012 | 10 | -4 | 6 | 176 | 241 | 68 | 3 | 488 | -245 | 243 |
| 2012-2013 | 9 | -3 | 6 | 170 | 188 | 62 | 1 | 421 | -236 | 185 |
| 2013-2014 | 5 | -1 | 4 | 200 | 151 | 28 | 1 | 380 | -331 | 49 |
| Average | 5 | -3 | 2 | 163 | 127 | 44 | 3 | 337 | -271 | 66 |









MBR0065 Page 1 of 1 9/2/2014 12:31:20PM